


Integrated solutions for comfort, energy efficiency, safety, video door entry, and control





# MyHOME AUTOMATION

**b**ticino

Thanks to a wide range of devices, MyHOME offers simple and efficient solutions to meet the safety, comfort, energy and communication needs of any private home and service sector establishment.


Thanks to intelligent and programmable electronic devices, MyHOME makes it possible to access, in a simple and personalised way, advanced functions that would be difficult in a traditional electric system.

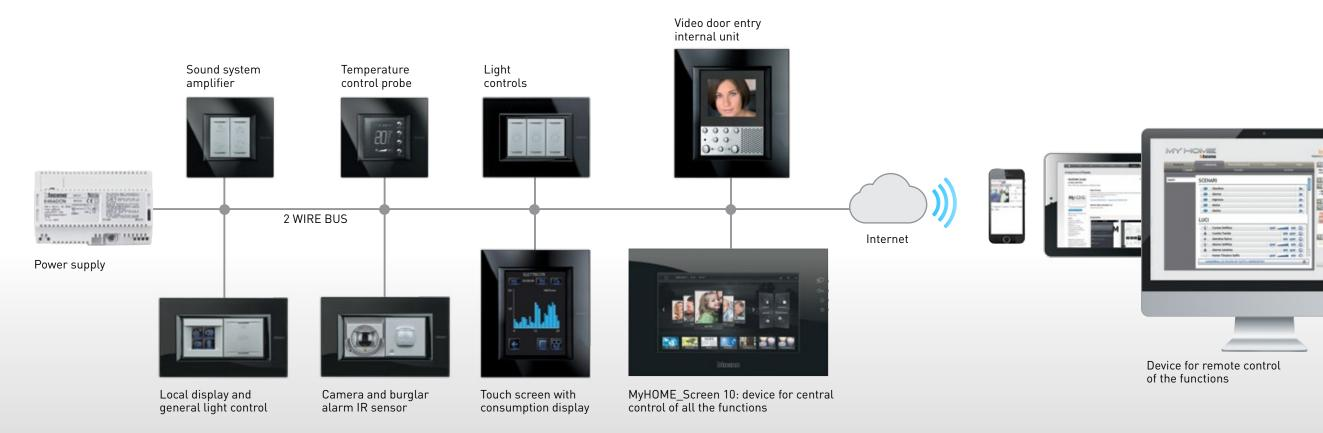
In addition, its installation modularity and the functional integration of the various devices offer freedom to decide which applications to

install immediately, and which in the future, without the need for important structural updates, and with highly effective cost management.

MyHOME takes advantage of two installation technologies: BUS with twisted pair, and radio ZigBee, it can also be integrated with other systems, such as KNX and DALI.

Using the appropriate interface, and the TCP/IP protocol, MyHOME is capable of managing and supervising the home also remotely, using a fixed telephone line, a mobile phone, or an internet connection.





# MyHOME FUNCTIONS





### **COMFORT**

### LIGHT AUTOMATION

- light intensity adjustment,
- switching on and off of lights, individually, by groups or general,
- management of LEDs, dimmer compact fluorescent lamps (CFL), energy saving halogen lamps, electronic transformers, and 0-10 ballasts.

### MANAGEMENT OF AUTOMATISMS

- control of curtains and shutters, individually, by groups or general,
- recall of a preset position,
- control of watering systems and other systems with maximum flexibility and ease.



General rolling shutter control

### SOUND SYSTEM

- HI-FI stereo sound available in every room,
- broadcasting of one or more sound sources at the same time, including integrated FM radio, Hi-Fi system or mp3 files.

### SCENARIO MANAGEMENT

 manual or automatic activation, based on events or conditions, of lights, motorised shutters, sound system and ideal room temperature.



Local display control

### **SAFETY**

### **BURGLAR ALARM PROTECTION**

- perimeter and volumetric protection of the rooms of the house, for the detection of intrusions,
- forwarding of assistance request messages,
- division of the home into zones (max. 99), for independent control.

### **TECHNICAL ALARMS**

- automatic shutting of the gas and/or water pipes in case of gas leak or flooding,
- remote assistance function for old and disabled people,
- "Salvavita" tripping notification, and possibility of reset with telephone commands.



Flush mounted central unit



IR+ MW sensor

# MyHOME FUNCTIONS





### **ENERGY MANAGEMENT**

# TEMPERATURE CONTROL AND AIR CONDITIONING

- temperature control by zones (max. 99),
- management of radiator and fan-coil systems with ON-OFF valves and 0-10V proportional,
- splitter management.

### **CONSUMPTION MANAGEMENT**

- instantaneous display of water, gas, and electricity consumptions,
- quantitative calculation and evaluation of the financial costs.

### LOAD MANAGEMENT

 management of the power absorbed by household appliances, to avoid the tripping of the load management switch.

### **AUDIO VIDEO COMMUNICATION**

### **VIDEO DOOR ENTRY SYSTEM**

management of video door entry system calls.

### VIDEO SURVEILLANCE SYSTEM

- camera access control,
- integration with the burglar alarm system, for activation of cameras in case of intrusion.

### **CENTRAL FUNCTION CONTROL**

### LOCAL CONTROL

- use of Touch Screen device.
- use of mobile devices (iPad and iPhone) with appropriate MyHOME App.

### REMOTE CONTROL

- management of home automation functions through telephone commands or through direct internet connection to the system,
- MyHOME Web service, for management through customised web pages.



MyHOME\_Screen 3.5: chart showing the consumption of electricity in one day



Axolute video display internal unit



MyHOME\_Screen 10 Touch Screen for the local management of all the functions

# 2 TECHNOLOGIES

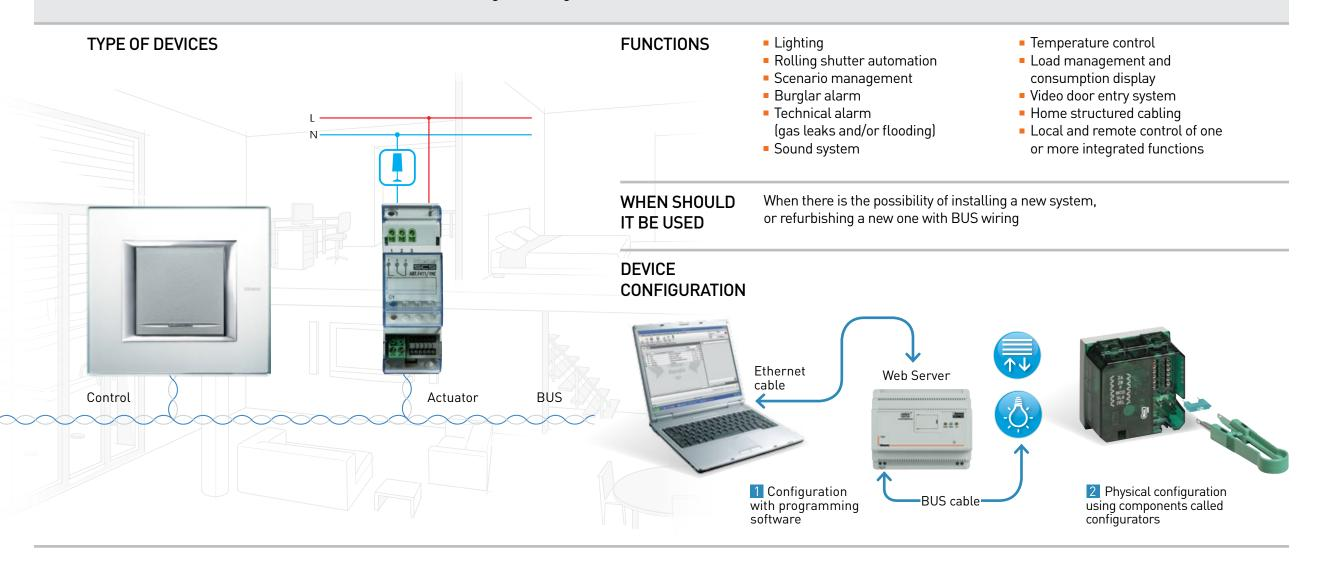


# **BUS** technology

### **FEATURES**

The BUS technology is based on the use of devices connected to each other using a 2 conductor cable (BUS), for carrying information and the low voltage power supply (27 Vdc).

Thanks to appropriate interfaces, MyHOME BUS systems can be easily integrated with BUS systems with different communication protocols, like Konnex and Dalì standard etc. and extended using radio ZigBee control devices.



# 2 TECHNOLOGIES



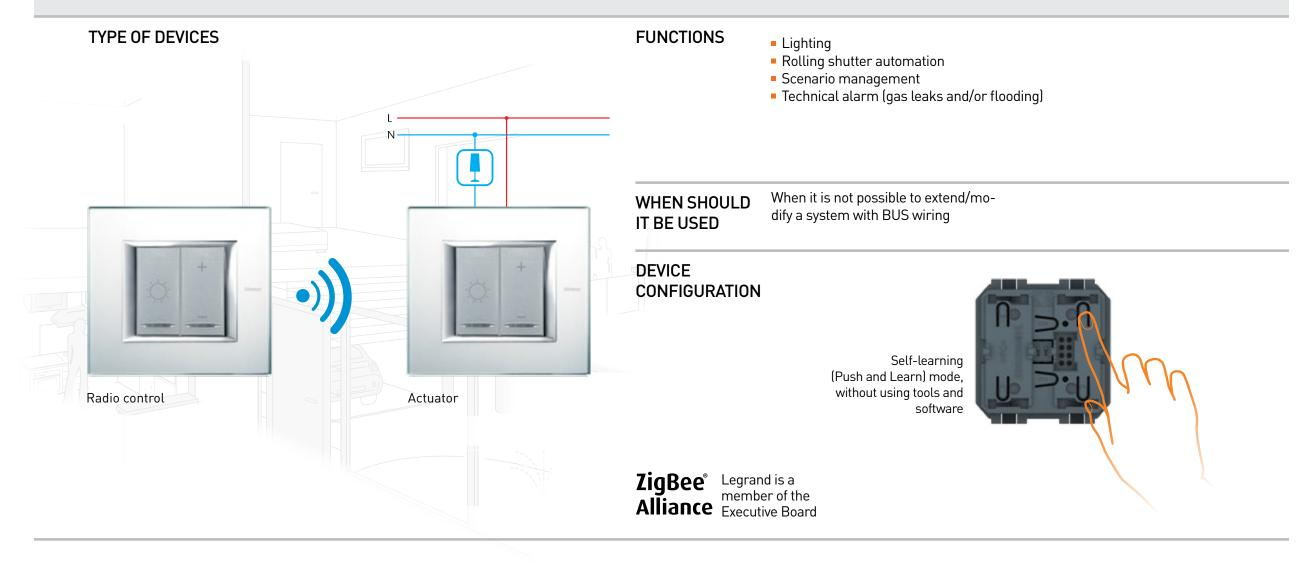


# Radio ZigBee® Technology

### **FEATURES**

Radio ZigBee technology is based on the use of battery operated control devices and mains operated actuator devices connected to the load to control, communicating via a radio signal at a frequency of 2.4 GHz. Thanks to these features, it is possible to install very easily new electric systems, or to modify existing systems with reduced wiring and minimum wall disruption.

Thanks to a specific interface, ZigBee radio control devices can be integrated with a BUS technology system (more precisely the Automation system).



# MyHOME: AN OPEN SYSTEM

MyHOME is an open system that provides integration and communication also with systems and devices of other applications; this is achieved in two modes, with the use of:

- a communication protocol called OpenWeb Net (Open Protocol for Electrical Network);
- devices for interfacing with the outside world through communication protocols like Konnex, Bacnet, DALI and TCP/IP, the last one being recognised today as universal language.





DALI dimmer actuator





Web Server

TCP/IP
Internet
communication



Light supervision

# **b**ticino

### THE OPEN WEB NET LANGUAGE

(OPEN PROTOCOL FOR ELECTRICAL NETWORK)

Open Web Net is a language available in "public domain" form, developed to enable those having a high level information technology language knowledge to set innovative functions exchanging data and commands between a remote unit and the system.

The language provides an abstract level of communication that enables the professional of the sector (System Integrator, etc.) to remotely control the MyHOME system using devices such as PCs, Smartphones, Tablets, or to set up

advanced applications, resulting from the integration of MyHOME with devices and home appliances of other brands, without worrying about the installation details and without knowledge of the SCS BUS technology.

Open Web Net is independent from the mean of communication used, and has been conceived taking into account, as minimum requirement for transmission, the possibility of using DTMF tones on the standard PSTN telephone line.






















# MyHOME: AN OPEN SYSTEM

# hticino

### MY OPEN COMMUNITY

MY OPEN is a virtual community created for those who want to specialise in the integration of MyHome with the outside world using the **Open Web Net** protocol. Through the website

### http://www.myopen-legrandgroup.com

fprofessionals, like System Integrators, Installers and sector Technicians can find useful tools for software/hardware developments.

### SOME EXAMPLES:

- description and mode of use of the Open Web Net language:
- libraries and applications for Java platforms, C++, etc.;
- examples of use, tutorials, and simulations;
- forums and social networks for the exchange of information and experiences.

# App Gallery

### **OPEN WEB NET TOOLS AND DEVELOPMENT TOOLS**

To enable System Integrators and System Developers to acquire knowledge of MyHOME and create customised home automation application, we have made available a useful tool called

### Starter Kit art. 3504SDK.

This consists of a briefcase containing a working "mini" MyHome system, which includes some control devices, actuators for the automation of lights and shutters, a camera, and a power supply.

It also includes a gateway device (web server), for connection with remote management devices/systems, and with a PC, for the programming of functions. The described Starter Kit is also available as a virtual model, by installing an emulation software for Windows, Linux, and MacOS X systems on a PC.

The application can be downloaded from the "Devices" section of the

www.myopen-legrandgroup.com



# AN INTERFACE FOR EACH NEED

**b**ticino

Interacting with MyHOME it's easy and intuitive, thanks to the wide range of digital devices available, from simple and immediate basic controls, for activating the control of lights or shutters, or recalling preset scenarios with the pressure of simple pushbuttons, to the more sophisticated and complete devices, like the touch screen control, which provide great potential.



### **BASIC CONTROLS**



Basic control



Capacity control



Soft touch control





Remote control and IR receiver



Scenario control



Control with transponder badge



# AN INTERFACE FOR EACH NEED



# TOUCH SCREEN DEVICES



Local display 1,2"



MyHOME\_Screen 3,5"



MyHOME\_Screen 10"

MyHOME\_Screen 10 is the latest example of technological evolution and innovation, as it gives the possibility of using customisable icon menus for the management of all the home automation functions of the home, and to take advantage of multimedia content coming from other external devices and the Internet network. The device can also be used as video door entry system handset.

# ADVANCED VIDEO DOOR ENTRY INTERNAL UNITS



AXOLUTE Video display with menu for the management of home automation functions

### LAN AND INTERNET CENTRAL CONTROL DEVICES



Mobile access



Voice access with SMS messages



iPad with MyHOME BTicino application for local function control.

### **MOVEMENT SENSOR**



Passive IR sensor



Green Switch IR sensor for advanced lighting management

# DRESS MyHOME AS YOU LIKE

# **b**ticino

The original feature of the MyHOME system is the perfect integration in the civil series AXOLUTE, LIVINGLIGHT, and MATIX

to create synergy and harmony among the devices of the system and the home decor.

The functions are in fact integrated in the device, and can be "dressed" with the same look as the whole electric system; from the simple digital control to the more advanced Touch device.

This page shows some design combinations.

For a complete and detailed view of all the available finishes see the catalogues of the individual families.

# Select the finish for your customer by the web app!

### → Axolute and LivingLight

(Note: at the moment the web app is not available for the Màtix serie)

### MATIX







Cobalt

Green tea



Coffee brown



Ivory

## LIVING-LIGHT



Net



Graphite titanium



Deep green



Maple



Sunset

### **AXOLUTE**



**AXOLUTE** white



**NIGHTER** 



Cherrywood



Bronze




Acidated mirror

# DRESS MyHOME AS YOU LIKE









Elliptical

cover plate Square Cover

Plate

# DEVICES AVAILABLE FOR THE THREE RANGES



Standard burglar alarm central unit

Polyx Memory Display video internal unit





MyH0ME\_Screen 10